

"Our continent did not achieve the goal of reducing malaria incidence and mortality by 40% by 2020; a key milestone to eliminating malaria in Africa. This has been exacerbated by the COVID 19 pandemic's impact on health services and global finances which in turn is further fuelled by conflict and instability. To spur accelerated action towards malaria elimination in Africa, the Continental Scorecard for Accountability and Action, coupled with national malaria scorecards and action trackers are critical tools in identifying key bottlenecks for sustained malaria action, advocacy, resource mobilization and promotion of accountability."

— HIS EXCELLENCY UMARO SISSOCO EMBALÓ, PRESIDENT OF GUINEA BISSAU



"The challenges malaria-endemic countries are facing due to COVID-19 could severely disrupt anti-malaria campaigns, hinder routine health service delivery with devastating impact to national programmes built on over two decades of sustained investments. It is therefore critical that African Union Member States increase tracking and accountability efforts to sustain access to essential services including for malaria during the COVID-19 pandemic"

— HIS EXCELLENCY UHURU KENYATTA,
FORMER PRESIDENT OF REPUBLIC OF KENYA

## MEMBER STATES

Algeria Angola

Benin

Botswana

Burkina Faso

Burundi

Cabo Verde

Cameroon

Central African Republic

Chad

Comoros Congo

Côte d'Ivoire

Democratic Republic of Congo

Djibouti

Egypt

Equatorial Guinea

Eritrea Eswatini

Ethiopia

Gabon

Ghana

Guinea

Guinea-Bissau

Kenya

Lesotho Liberia

Libya

Madagascar

Malawi

Mali

Mauritania

Mauritius

Mozambique

Morocco Namibia

Niger

Nigeria

Rwanda

Sahrawi Arab Democratic Republic

São Tomé and Príncipe

Senegal

Sevchelles

Sierra Leone

Somalia

South Africa

South Sudan

Sudan

The Gambia

Togo

Tunisia

Uganda

United Republic of Tanzania

Zambia

Zimbabwe

## SCORECARD FOR ACCOUNTABILITY ACTION

Third Quarter 2024





## ALMA SCORECARD FOR ACCOUNTABILITY AND ACTION



## Third Quarter 2024

														ı					
Third Quarter 2024	Financing			Policy				Monitoring				lm	pact	Tracer Indicators for Maternal and Child Health, NTDs, Climate and Health					Third Quarter 2024
Country	LLIN/IRS financing (2024-2026) projection (% of need)	Public sector ACTs and RDTs financing (2024-2026) projection (% of need)	; g % of National Malaria Strategic Plan Financed (2024 2026)	Signed, ratified and deposited the AMA instrument at the AUC			End Malaria Council and Fund Launched		2010	Insecticide resistance monitored since 2015 and data reported to WHO	% of ITNs/IRS delivered in the last year that include next generation insecticides	On track to reduce case incidence by ≥55% by 2022 (vs 2015)	case mortality by	Mass Treatment Coverage for Neglected Tropical Diseases, 2022  % Achieving WHO Targets NTD Index, %	old) living with HIV	Vitamin A Coverage 2022 (2 doses)	11 month olds)	Climate Change and Vector Borne Diseases (VBC) in - Nationally Determined Contributions (NDCs)	Country
Angola									3					10	27		60		Angola
Benin	100	100	48						4		100			75 60	36	4	69		Benin
Botswana	100	100	41						2		100			10 67	66	0	95		Botswana
Burkina Faso	94	100	50						5		99			82 80	28	95	94		Burkina Faso
Burundi	100	100	25						2		41			75	60	9	89		Burundi
Cabo Verde Cameroon	100 100	100	55 58						2		100			59 0	98	87	93 75		Cabo Verde Cameroon
Cameroon  Central African Republic	100	100	22						4		ů			0		87	42		Cameroon  Central African Republic
Central African Republic  Chad	100	100							3		78 7			6 0	14	93	67		Central African Republic  Chad
Comoros	62	100							0		,			0 0	14	16	75		Comoros
Comoros	100	100	61						3					50 25	18	- 10	78		Congo
Cote d'Ivoire	87	98	85						4		84			58 60	51	72	79		Cote d'Ivoire
Democratic Republic of Congo	61	98	67						3		100			58 40		91	60		Democratic Republic of Congo
Diibouti	61	100	80						4		100			0 0	17	31	72		Diibouti
Equatorial Guinea		100							2		100			25		7	74		Equatorial Guinea
Eritrea	100	100	84						3		0			5 33	39		95		Eritrea
Eswatini	100	100	74						0					0 0	98	51	85		Eswatini
Ethiopia	71	90	69						4		69			51 0	48	68	72		Ethiopia
Gabon	54	96	14						2					4 0	23	0	70		Gabon
Ghana	72	100	12						4		79			63 60	30	41	95		Ghana
Guinea	69	100	76						3					62 40	59	97	47		Guinea
Guinea Bissau	100	100	69						0					45 20	53	77	74		Guinea Bissau
Kenya	67	100	51						4		23			58 25	70	84	93		Kenya
Liberia	100	100							4		100			72 75	32	7	82		Liberia
Madagascar	95	100	74						4		67			47 0	7	34	65		Madagascar
Malawi	100	100	44						3		100			51 60	72	11	91		Malawi
Mali	86	99	63						3		0			86 80	42	76	77		Mali
Mauritania									1					3 50	37	0	90		Mauritania
Mozambique	94	100	62						3		97			12 25	67	72	70		Mozambique
Namibia	100	100							2		100			00		60	83		Namibia
Niger	83	96	50						3		46			56 50	41	87	85		Niger
Nigeria	38	33	71						5		100			46 0	29	67	62		Nigeria
Rwanda	100	100	49						3					96 100	71		94		Rwanda
Sao Tome and Principe	100	100	83						2		100			9 33		8	86		Sao Tome and Principe
Senegal	55	100	63						5		97			20 60	67	57	83		Senegal
Sierra Leone	100	100	67						4		99			85 75	32	69	91		Sierra Leone
Somalia South Africa	41	100	67						3					69 33	15	79 44	42 79		Somalia
South Africa South Sudan	100	100	40						0		0 57			15 20	63 28	44 89	79		South Africa South Sudan
South Sudan Sudan	26	100	40						4		28			15 20	28	89	73 51		South Sudan Sudan
Sudan The Gambia	100	100	36 46						3		28			1 33	33	24	84		The Gambia
Togo	100	100	35						4		100			87 80	68	90	85		Togo
Uganda	74	80	78						5		100			89 80	77	55	91		Uganda
United Republic of Tanzania	97	100	78						4		86			68 75	66	90	93		United Republic of Tanzania
Zambia	69	100	80						4		100			3 25	71	97	80		Zambia
Zimbabwe	100	100	40			<b>A</b>			3					8 25	63	68	90		Zimbabwe
Data Source	RBM Partnership to End Malaria	RBM Partnership to End Malaria	RBM Partnership to End Malaria	Africa Union Commission	United Nations Foundations/United Nations High Commissioner for Refugees	RBM Partnership to End Malaria	African Leaders Malaria Alliance	World Health Organization	World Health Organization	World Health Organization	The Alliance for Malaria Prevention	World Health Organization	World Health Organization	World Health Organization	The Joint United Nations Programme on HIV/AIDS	United Nations Children's Fund	World Health Organization	Nationally Determined Contributions	Data Source





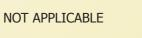
TARGET ACHIEVED OR ON TRACK

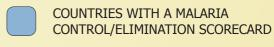


PROGRESS BUT MORE EFFORT REQUIRED



NOT ON TRACK





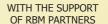


NO DATA

INCREASE SINCE LAST UPDATE



DECREASE SINCE LAST UPDATE



PRODUCED IN COLLABORATION WITH WHO



